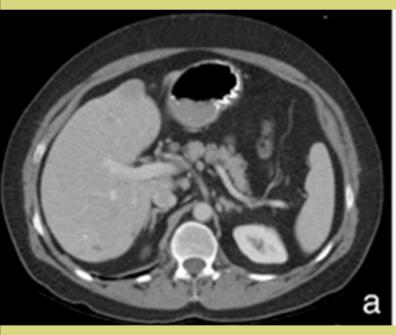
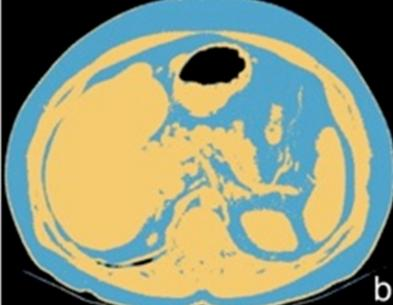


# Advances in Computed Tomography







# **Journal Editorial Board**

http://www.scirp.org/journal/act

.....

### Editori-in-Chief

Prof. Jun Ni The University of Iowa, USA

### **Editorial Board**

**Dr. Vikas Agarwal** University of Pittsburgh, USA

Prof. Gang Cheng University of Medicine and Dentistry of New Jersey, USA

**Dr. Wing-Hoi Cheung** Chinese University of Hong Kong, China

Dr. Teja Guda University of Texas San Antonio, USA

**Dr. Daichi Hayashi**Boston University School of Medicine, USA

Dr. Muhammad Ramzan Saeed Ashraf Janjua University of Sargodha, Pakistan

Dr. Edward Yungjae Lee Harvard Medical School, USA

**Dr. Shi Lin** Chinese University of Hong Kong, China

**Dr. Hyunjin Park** Gachon University, South Korea

Dr. Pina Christine Sanelli Weill Cornell Medical College, USA

Dr. Joseph M. Wallace III Indiana University, USA

**Dr. Defeng Wang**The Chinese University of Hong Kong, China



## **Table of Contents**

Volume 3	Number 1	March 2014
•	of Contrast Material Dose for Abdominal Mult	•
A. Guerrisi, D	. Marin, H. Barnhart, L. Ho, T. L. Toth, C. Catalano, I	R. C. Nelson1
<b>Atypical Calcif</b>	ied Ganglioglioma: A Rare Case Report	
S. Yamashita,	L. A. Resende, F. M. P. Souza, M. Zanini, C. Clayton	, A. P. Trindade11

### **Advances in Computed Tomography (ACT)**

### **Journal Information**

### SUBSCRIPTIONS

The *Advances in Computed Tomography* (Online at Scientific Research Publishing, <a href="www.SciRP.org">www.SciRP.org</a>) is published quarterly by Scientific Research Publishing, Inc., USA.

### **Subscription rates:**

Print: \$59 per issue.

To subscribe, please contact Journals Subscriptions Department, E-mail: <a href="mailto:sub@scirp.org">sub@scirp.org</a>

### **SERVICES**

### Advertisements

Advertisement Sales Department, E-mail: <a href="mailto:service@scirp.org">service@scirp.org</a>

### Reprints (minimum quantity 100 copies)

Reprints Co-ordinator, Scientific Research Publishing, Inc., USA.

E-mail: sub@scirp.org

### **COPYRIGHT**

### COPYRIGHT AND REUSE RIGHTS FOR THE FRONT MATTER OF THE JOURNAL:

Copyright © 2014 by Scientific Research Publishing Inc.

This work is licensed under the Creative Commons Attribution International License (CC BY). http://creativecommons.org/licenses/by/4.0/

### COPYRIGHT FOR INDIVIDUAL PAPERS OF THE JOURNAL:

Copyright  $\ensuremath{\mathbb{Q}}$  2014 by author(s) and Scientific Research Publishing Inc.

### REUSE RIGHTS FOR INDIVIDUAL PAPERS:

Note: At SCIRP authors can choose between CC BY and CC BY-NC. Please consult each paper for its reuse rights.


### DISCLAIMER OF LIABILITY

Statements and opinions expressed in the articles and communications are those of the individual contributors and not the statements and opinion of Scientific Research Publishing, Inc. We assume no responsibility or liability for any damage or injury to persons or property arising out of the use of any materials, instructions, methods or ideas contained herein. We expressly disclaim any implied warranties of merchantability or fitness for a particular purpose. If expert assistance is required, the services of a competent professional person should be sought.

### PRODUCTION INFORMATION

For manuscripts that have been accepted for publication, please contact:

E-mail: act@scirp.org



# Advances in Computed Tomography

http://www.scirp.org/journal/act

Advances in Computed Tomography (ACT) is an open access journal published quarterly. The goal of this journal is to provide a platform for scientists and academicians all over the world to promote, share, and discuss various new issues and developments in all areas of computed tomography.

All manuscripts must be prepared in English, and are subject to a rigorous peer-review process. Accepted papers will immediately appear online followed by printed in hard copy. The areas covered by Advances in Computed Tomography (ACT) include but are not limited to:

- Abdominal and Pelvic CT
- Adverse Effects of CT
- Analysis of Mineral In-Growth in Scaffolds for Tissue Engineering (in Vitro and in Vivo)
- Cardiac CT Angiogram (CT Pulmonary Angiogram)
- CT Arthrography
- CT Colonography and Virtual Colonoscopy
- CT-Guided Biopsy
- CT Optimization
- CT Studies in Bone
- Electron Beam Tomography
- Head/Neck CT
- High Resolution CT
- High-Resolution Peripheral Quantitative CT
- In Vivo CT for Studies of Bone Remodeling Dynamics
- MicroCT and Synchrotron CT Based Analysis of Bone Micro-Architecture and Mineralization (in Vitro)
- Microtomography
- Multidetector CT (MDCT)
- PET/CT
- pQCT Analysis of Architecture in Larger Rodents
- Reduction of Artifacts of CT Derived from Implants
- Spiral Computed Tomography
- Synchrotron-Based Analyses of Lacunar-Canilicular Networks and Bone Damage Accrual and Propagation
- Thoracic CT
- Whole Body Imaging (Full-Body CT Scan)

### Notes for Intending Authors

We are also interested in: 1) Short reports—2-5 page papers where an author can either present an idea with theoretical background but has not yet completed the research needed for a complete paper or preliminary data; 2) Book reviews—Comments and critiques.

Website and E-Mail

http://www.scirp.org/journal/act E-mail: act@scirp.org

### What is SCIRP?

Scientific Research Publishing (SCIRP) is one of the largest Open Access journal publishers. It is currently publishing more than 200 open access, online, peer-reviewed journals covering a wide range of academic disciplines. SCIRP serves the worldwide academic communities and contributes to the progress and application of science, by delivering superior scientific publications and scientific information solution provider that enable advancement in scientific research.

### What is Open Access?

All original research papers published by SCIRP are made freely and permanently accessible online immediately upon publication. To be able to provide open access journals, SCIRP defrays operation costs from authors and subscription charges only for its printed version. Open access publishing allows an immediate, world-wide, barrier-free, open access to the full text of research papers, which is in the best interests of the scientific community.

- •High visibility for maximum global exposure with open access publishing model
- •Rigorous peer review of research papers
- •Prompt faster publication with less cost
- •Guaranteed targeted, multidisciplinary audience





Website: http://www.scirp.org Subscription: sub@scirp.org Advertisement: service@scirp.org